We are so excited that you're joining the Champions family! To enroll, please visit www.discoverchampions.com and log into your account. If this is your first time enrolling in a Champions program, you will need to create your account first by clicking on either "My Account" or "Enroll Now" and then "Create Account."

1. From your dashboard, click the "Enroll Now" button.

CHILDREN

You don't have any children currently enrolled. Click Enroll Now to get started.

ENROLL NOW

2. First time enrolling? Enter your child's information under the section "New Champions" and click "Continue." Returning family? Select the boxes next to the children you'd like to enroll and click "Continue". Changing schools? Select the box next to "Child(ren) will enroll at new School."

NEW CHAMPIONS

If your child is new to Champions start here. Enter your child's name and birth date.

If you have multiple children we can enroll them at the same time.



CONTINUE

CURRENT CHAMPIONS

If your child has previously attended Champions you can use this section to add another program or to enroll in a new school year.

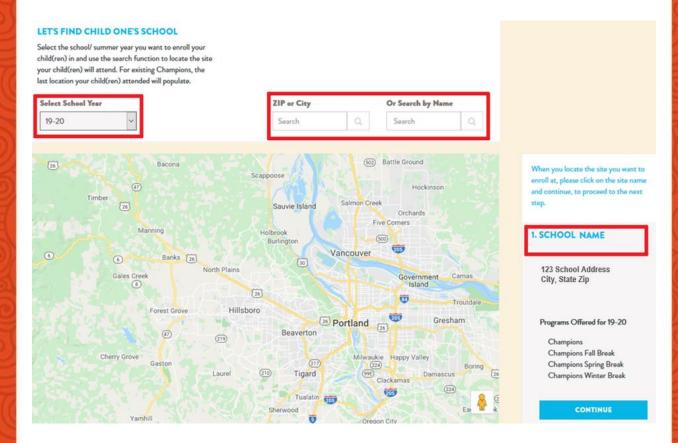


Child(ren) will enroll at new School

CONTINUE

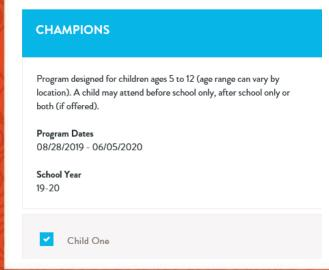


3. Select the program year you'd like from the drop-down menu on the left, then search by zip code or school name to find your location. Click on the name of the school from the options on the bottom or right of the page, and then click "Continue."



PROGRAMS AVAILABLE AT SCHOOL NAME

Below are all available programs for the location selected. Select which children you'd like to enroll in each program.

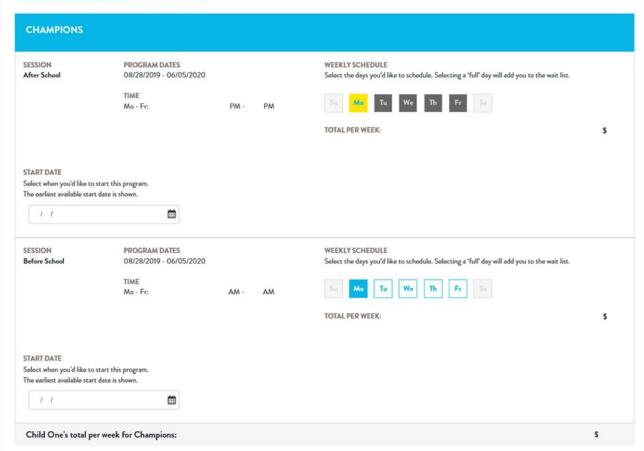


4. Select the programs you'd like for each child.



5. Set a recurring schedule for each child and click "Continue." This schedule will autopopulate each week. If your schedule will vary week to week, you can set a blank recurring schedule and then use the custom schedule to add care as needed. If there is a waitlist, you will see a gray box on the day before selecting it. Click the box to be added to the waitlist (it will turn yellow).

CHILD ONE'S SCHEDULE AT SCHOOL NAME



6. You can change your schedule week-to-week as needed, but please note that you must make any changes by the Wednesday prior to the week you're scheduled.



7. Ensure your child's information is correct and fully filled out.

CHILD ONE'S PERSONAL INFORMATION Enter your child's personal information. First Name Same as mine Address Line 1 Last Name Address Line 2 City State Zip Date of Birth Grade City Zip 03/11/2014 Select Grade Phone Ethnicity Gender Phone Number Select Ethnicity Unknown English Proficient Special Education Status Relationship to child **HEALTH AND CARE INFORMATION** Is there anything we should know about your child's care needs to ensure that we provide the best My child has allergies quality education and care? Enter any care instructions or notes here **AUTHORIZATIONS** Check the boxes to authorize your child for various activities. Photographs/Videotape I give permission for my child to participate in and to be transported while under proper staff I give permission for my child to be photographed and videotaped in the site and during supervision at all times for field trips, to and from school, educational excursions and other site program functions and field trips.

8. Add or confirm at least 3 emergency contacts. You'll need to add a sign in/sign out code for each person. Sign in/sign out codes must be 8-10 alphanumeric digits. We suggest using phone numbers as they fit the requirements and are easily remembered. Enter your contacts' relationships to your child, as well as the order in which you'd like us to call them in case we can't reach you during an emergency.

u need a		our child at Champions. We recommend using your to you in our system. You can change it at any time				
p your s	Sign In/Out code safe and make sure it s	to you in our system. Tou can change it at any time something you remember. Sign In/out codes must b rurity and safety, codes are unique to each person a	This must be a unique code			
	S EMERGENCY CONTACTS sted your currently available emergency	contacts. Select at least 3 and set the relationship t	o this child.			
	Name	<u> </u>	Relationship		Priority	
	Best Person	503-555-1212	Relationship to child	~	1	
	Next Best Person	503-555-1213	Relationship to child	~	2	
	Other Best Person	503-555-1214	Relationship to child	~	3	
child m	must have 3 Emergency Contacts with P	riorities 1, 2, 3.				
staff	Fwill only release your child to you or th	ose you list as emergency contacts.				
			CREAT	E NEW ENERGENCY CO.	NTACT	
DEA	EXIT ENROLLMENT	CY CONITACT	CREATI BACK	E NEW EMERGENCY COI	CONTINUE	wat of all
	ATE NEW EMERGENO		BACK	E NEW EMERGENCY COI		
еіг со				E NEW EMERGENCY COI		
eirco	ATE NEW EMERGENC		These fields are optional.	E NEW EMERGENCY COI		
eir co rst N First	ATE NEW EMERGENC ontact information is required. I dame		These fields are optional.	E NEW EMERGENCY COI		T of of o
eir co rst N First	ATE NEW EMERGENC ontact information is required. I dame		These fields are optional. Email Email	E NEW EMERGENCY COI		
eir co rst N First st Na Last I	ATE NEW EMERGENCE Ontact information is required. Name ame		These fields are optional. Email Email Address	E NEW EMERGENCY COI		T of a d
eir co	ATE NEW EMERGENCE Ontact information is required. Name ame		These fields are optional. Email Email Address Address 1	E NEW EMERGENCY COI		
eir co	ATE NEW EMERGENCE contact information is required. It is a second to the second to th		These fields are optional. Email Email Address Address 1		CONTINUE	
First None	ontact information is required. It ame Name Name Name		These fields are optional. Email Email Address Address 1 Address 2 City Si		Zip	
First None	ATE NEW EMERGENCE Ontact information is required. Hame Name Name -555-1111	Enter it here.	These fields are optional. Email Email Address Address 1 Address 2 City Si		Zip	



9. Please take a moment to read over the Terms and Conditions, then check the box labeled "I acknowledge my understanding and acceptance of the above terms." Click "Finish Enrollment" and you're all set! If applicable, you will now be invoiced the non-refundable registration fee.

TERMS AND CONDITIONS MEDICAL ACKNOWLEDGEMENTS A. Medication I will provide written permission for site staff to administer medication with written instructions from me or the child's health care provider, as permitted by local child care licensing regulations. I will complete and sign authorization forms. I will provide the medication in its original container (with the pharmacist's label for prescriptions) prior to administering the medication.

We are excited to meet your family! Before your child begins the program you will be emailed a welcome packet with detailed information about your Champions programs. A few reminders prior to your first day: Remember to bring your signed enrollment form (you can print it below or at a later time from your dashboard) prior to your first day. You can pay your registration fee by returning to your dashboard and clicking the pay now button. Our Family Support Team is here for you to answer any questions and can be reached at 1-800-246-2154. We'll see you soon. Your Champions Team

*The earliest possible start date is 2 business days from the time of enrollment. If you need care before then, you can contact our site staff to confirm if there is space. Your child will need to have a completed enrollment and a signed copy of the enrollment agreement before they can attend.

**Scheduling can be changed from week to week, as long as you make any changes by the Wednesday prior to the week you're scheduled—that way we'll only charge tuition for the days you're here!

CHAMPIONS BEFORE- AND AFTER-SCHOOL